



# Evidence based clinical trial design Hypothermia for acute ischaemic stroke

Malcolm Macleod

Centre for Clinical Brain Sciences, University of Edinburgh Co-Chief Investigator, EuroHYP-1



### Developing new treatments for old diseases



#### **Understand**

- Understand what causes the disease
- Understand which biological processes are pivotal and which are not

#### Influence in models

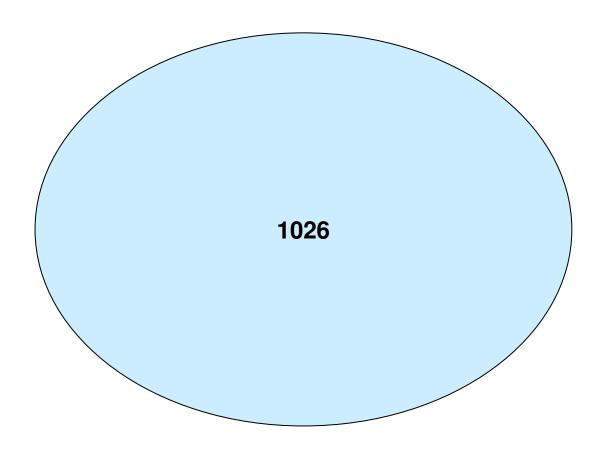
- Be able to change these processes in experiments
- Be able to change outcome in disease models
- Know your treatment is probably safe

#### Prevent in real life

- Show, in clinical trials, that the treatment changes outcome
- Show that the treatment works in the real world





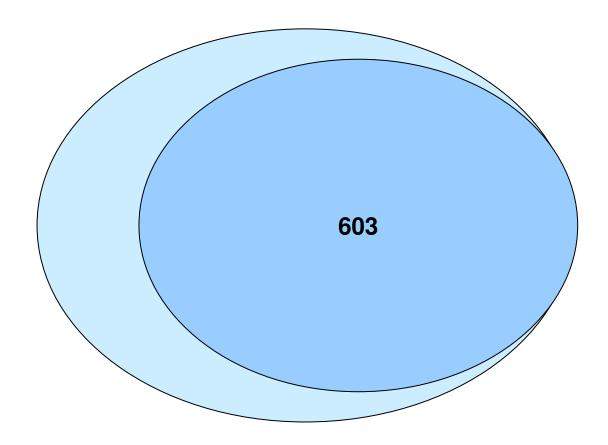


**Tested in experiments** 

O'Collins et al, 2006





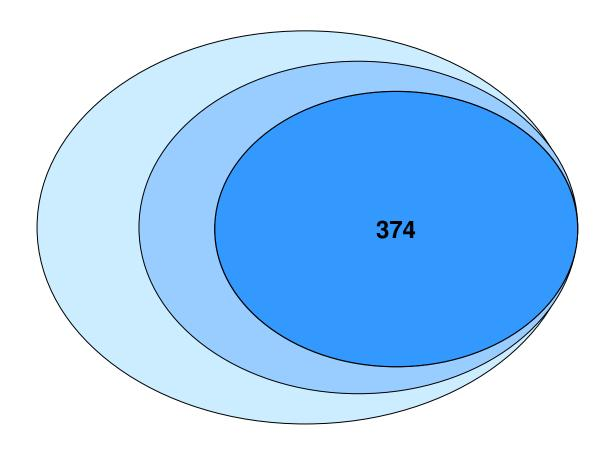


Tested in focal ischaemia

O'Collins et al, 2006





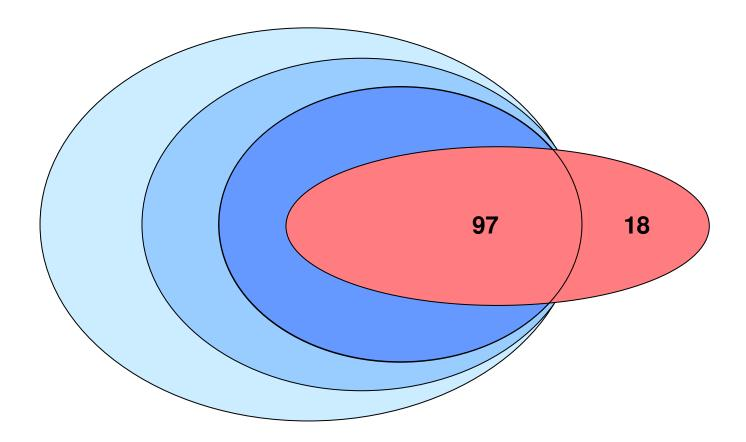


Effective in focal ischaemia

O'Collins et al, 2006





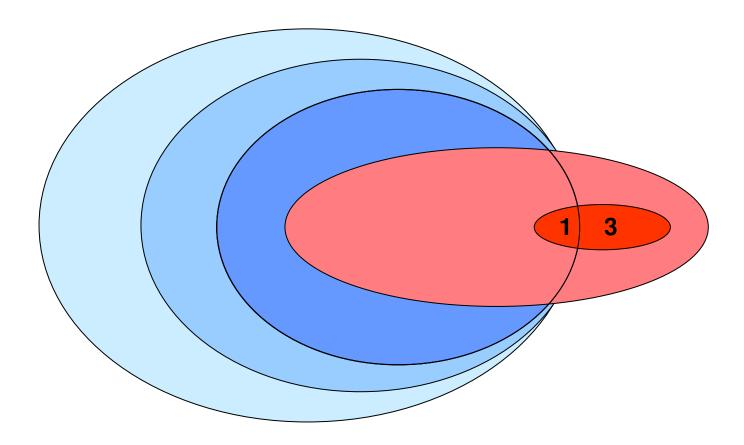


Tested in clinical trial

O'Collins et al, 2006







Effective in clinical trial

O'Collins et al, 2006

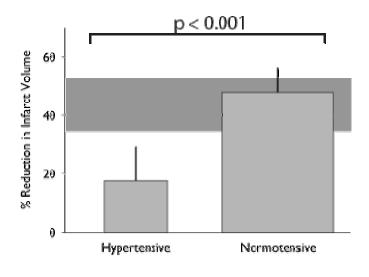


### High blood pressure in animal stroke studies – NXY-059



#### **Hypertension:**

- 7% of animal studies
- 77% of patients in the (neutral) SAINT II study





### High blood pressure in animal stroke studies – tPA

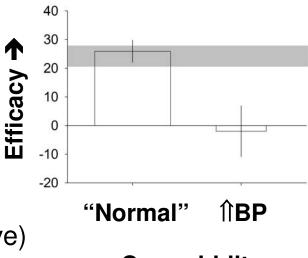


#### **Infarct Volume:**

- 113 publications
- 212 experiments
- 3301 animals
- Improved outcome by 24% (20-28)

#### **Hypertension:**

- 9% of animal studies
- Specifically exclusion criterion in (positive)
   NINDS study



Comorbidity



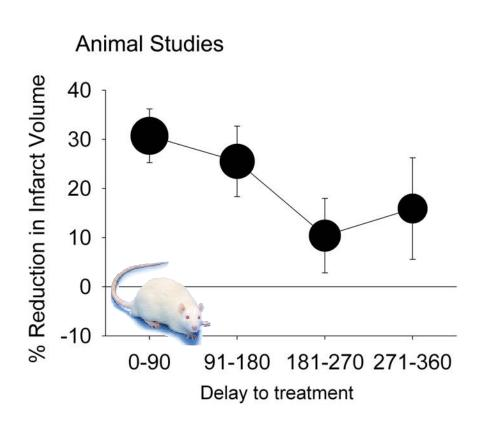
### Time to treatment in animal stroke studies

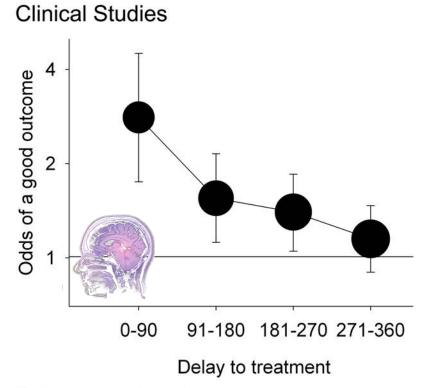


- Both tPA and tirilazad appear to work in animals
- tPA works in humans but tirilazad doesn't
- Time to treatment: tPA:
  - Animals median 90 minutes
  - Clinical trialmedian 90 minutes
- Time to treatment: tirilazad
  - Animalsmedian 10 minutes
  - Clinical trial->3 hrs for >75% of patients





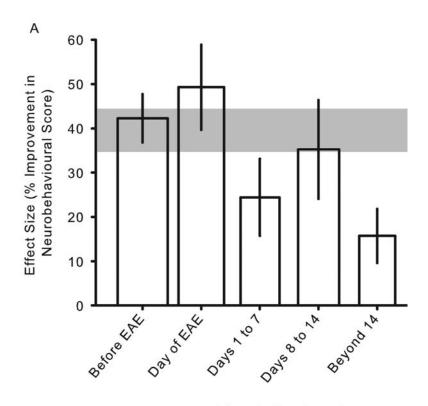






### **External validity in Multiple Sclerosis models**





Time to Treatment



#### **Cooling for stroke**

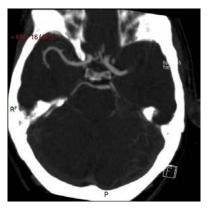


- Cooling seems to work in patients who have brain injury due to cardiac arrest
- There's lots of stories about individual patients who should have extensive brain damage but don't
- Many labs use cooling as a positive control in their animal studies
- Preliminary evidence from clinical trials in stroke is encouraging



#### How to become cool

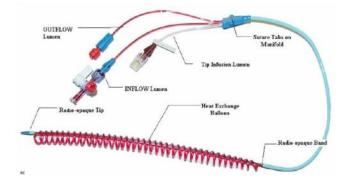








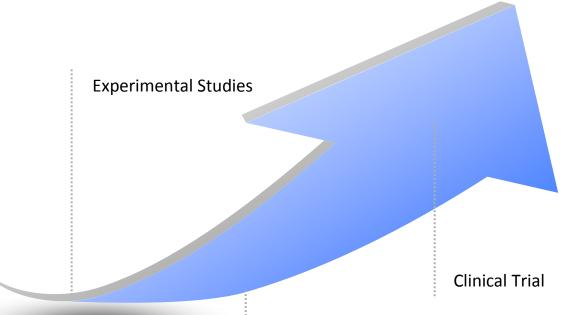






#### Evidence based trial design





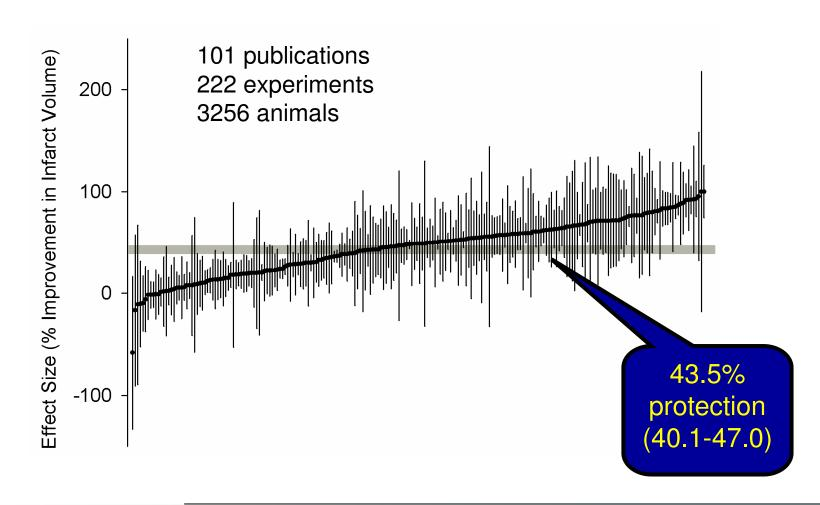
Systematic review and meta-analysis

- how powerful is the treatment?
- what is the quality of evidence?
- what is the range of evidence?
- is there evidence of a publication bias?
- What are the conditions of maximum efficacy?



### How powerful is the treatment in animals?

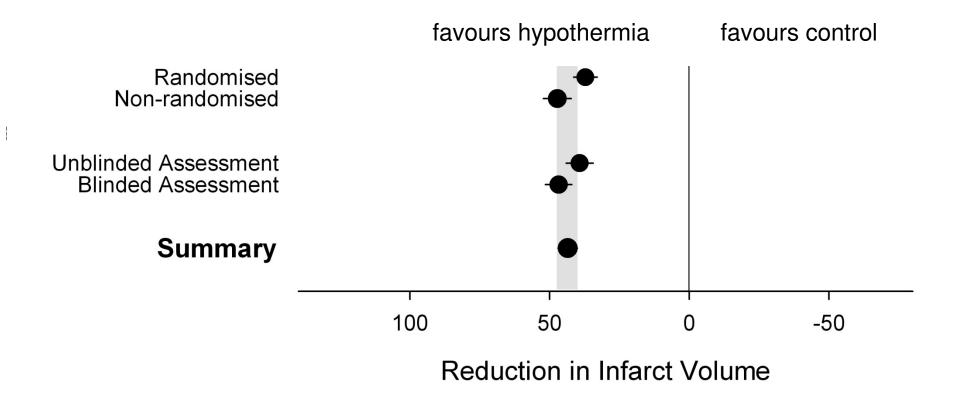






### What is the quality of evidence?

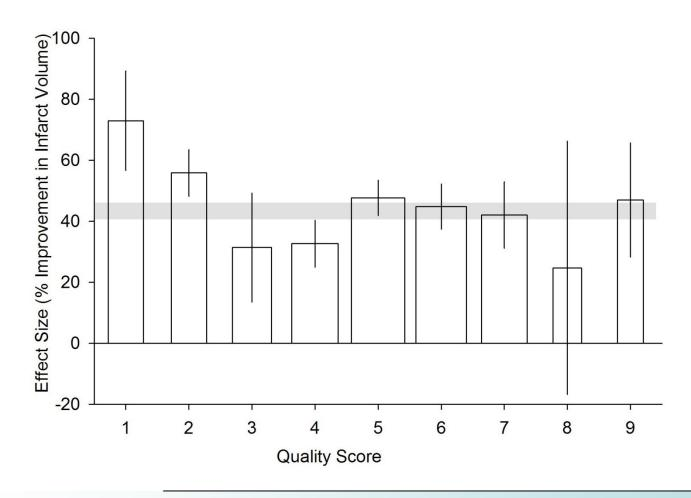






### What is the quality of evidence?

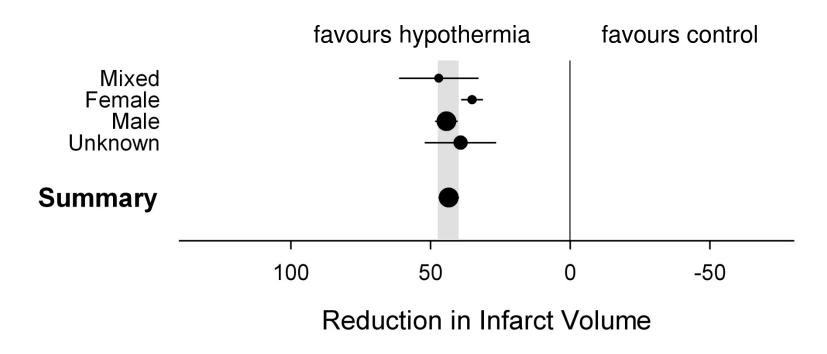






### What is the range of evidence?

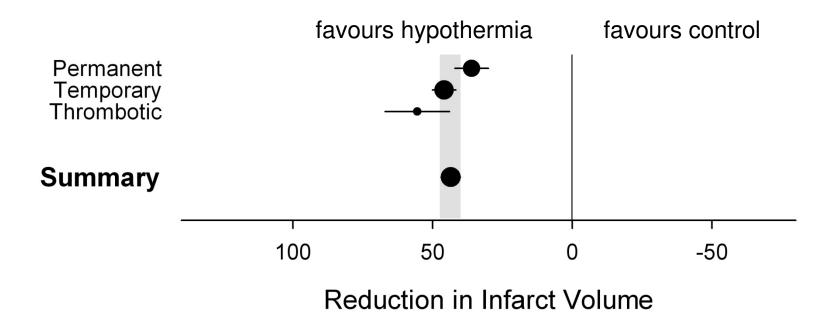






## What is the range of evidence? duration of ischaemia

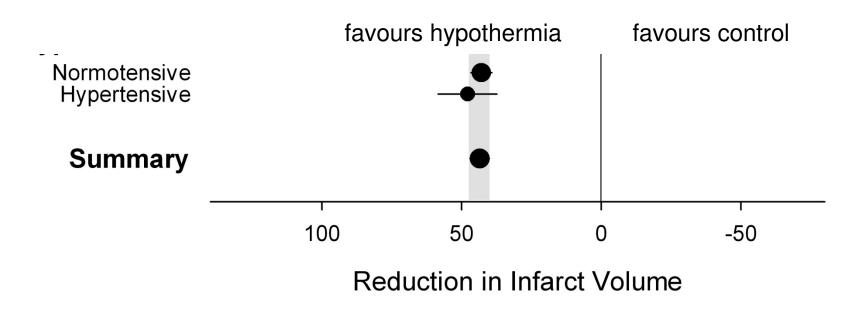






## What is the range of evidence? presence of hypertension







### Is there evidence of a publication bias?

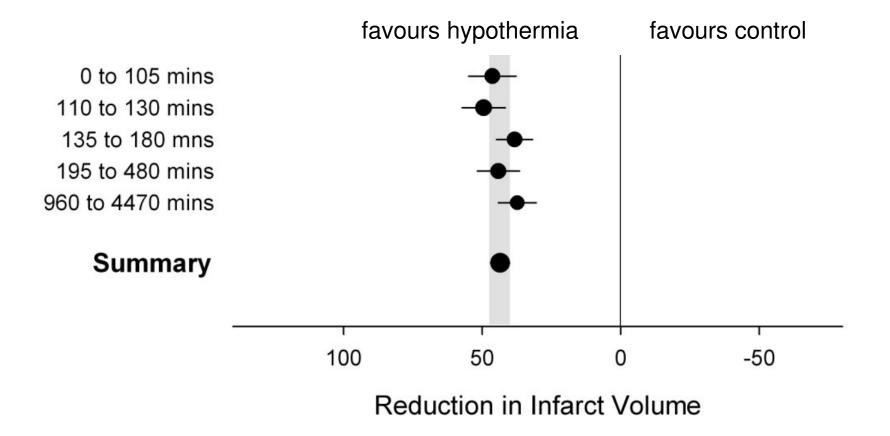


Intervention	Reported Effect Size (95%CI)	Bias with Egger Regression	Bias with METATRIM	Additional %Studies Considered "Missing"	METATRIM Adjusted Effect Size (95%CI)	Absolute Overstatement of Efficacy	Relative Over- statement of Efficacy
Estrogens	26.7% (20.4%–33.0%)	+	+	24	11.9% (4.6%–19.2%) <sup>a</sup>	14.8% (8.0%–21.6%)	124.4%
FK506	32.0% (27.8%-36.3%)	+	+	30	21.9% (17.5%-26.3%) <sup>a</sup>	10.1% (5.8%–14.4%)	46.1%
Growth factors	29.7% (25.9%-33.4%)	+	+	14	25.1% (21.2%-28.9%) <sup>a</sup>	4.6% (0.9%-8.3%)	18.3%
Hypothermia	43.5% (40.1%–47.0%)	+	4-	20	35.4% (31.7%–39.1%) <sup>a</sup>	8.1% (4.5%–11.6%)	22.9%
IL1-RA	38.2% (31.2%-45.1%)	+	+	36	25.4% (18.4%-32.4%) <sup>a</sup>	12.8% (5.9%–19.7%)	50.4%
Melatonin	42.1% (35.7%-48.5%)	+	+	14	41.0% (34.8%-47.3%)	1.1% (-5.1% to 7.4%)	2.7%
Minocycline	30.9% (24.1%-37.6%)	+	=	0	No adjustment		=
Nicotinamide	29.2% (23.0%-35.5%)	+	+	24	21.8% (14.9%-28.6%) <sup>a</sup>	7.4% (0.8%–13.9%)	33.9%
NOS donors	21.4% (13.7%–29.1%)	+	+	25	14.0% (6.4%-21.6%) <sup>a</sup>	7.4% (-0.1% to 14.9%)	52.9%
NOS inhibitors	22.2% (17.1%–27.3%)	+	+	13	14.7% (8.9%-20.6%) <sup>a</sup>	7.5% (2.0%–13.0%)	51.0%
NXY-059	43.8% (34.7%-52.8%)	+	200	0	No adjustment		_
Piracetam and related compounds	29.6% (16.1%–44.4%)	+	-	0	No adjustment		
Stem cells	29.6% (23.7%-35.4%)	+	122	0	No adjustment		<u></u> -
Tirilazad	31.9% (23.1%-40.7%)	+	-	0	No adjustment		<u></u>
tPA	22.5% (19.2%–25.9%)	+	+	5	19.9% (16.4%–23.3%)	2.6% (-0.7% to 6.0%)	13.1%
Other Thrombolytics	46.6% (35.7%–57.5%)	+	_	0	No adjustment		9
Pooled analysis	31.3% (29.7%-32.8%)	+	+	214 <sup>b</sup>	23.8% (22.2%-25.5) <sup>a</sup>	7.5% (5.9%-9.1%)	31.1%



## What are the conditions of maximum efficacy? duration of hypothermia

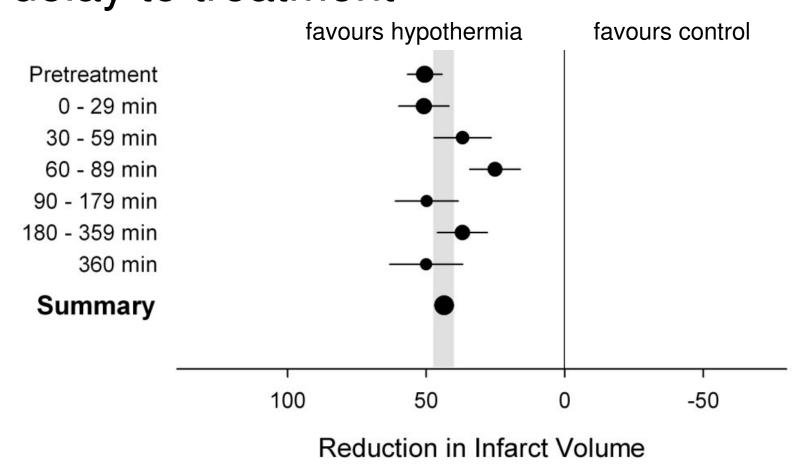






## What are the conditions of maximum efficacy? delay to treatment

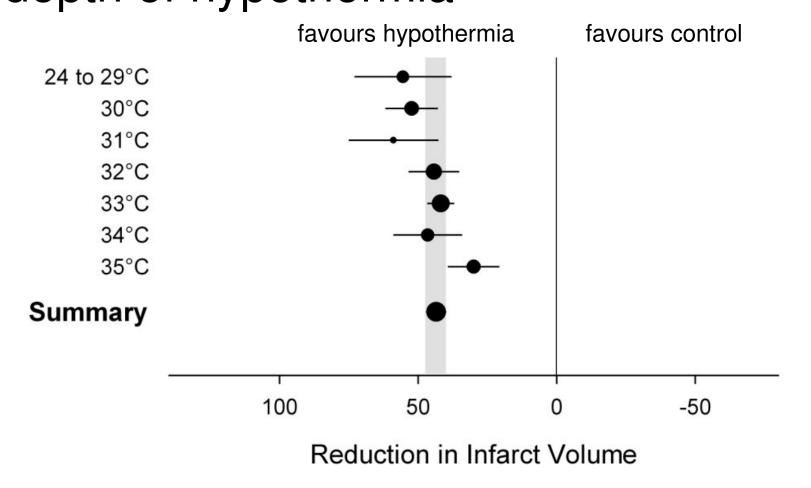






## What are the conditions of maximum efficacy? depth of hypothermia







#### **EuroHYP-1**



- International randomised controlled clinical trial of modest cooling in patients with stroke
- Evidence based trial design
  - entry within 6 hours of stroke onset
  - Cooling to 34 to 35 °C
  - Patients with hypertension allowed
  - Cooling for 24 hours









#### **EuroHYP-1**



- FP7 funding of €11m awarded from 01/02/12
- 50 70 centres in more than 15 countries
- First patient to be recruited September 2012
- 1500 patient target over 4 years
- Results late 2017









#### **Closing thoughts**



- Developing treatments for testing in stroke and MS is difficult
- There are opportunities to improve the quality of the science and therefore the prospects of success
- Evidence based clinical trial design is a plausible and feasible approach
- In a few years, we'll also know if it is a successful approach



### **Evidence based trial design** in MS



- Providing information to support decision making in drug selection
- Identifying long list of candidate drugs from existing literature (MS, PD, AD, MND, HD)
- Assessing against dimensions of quality, safety, efficacy
- Co-presentation of details of efficacy for that drugs from animal studies



#### Identification of long list



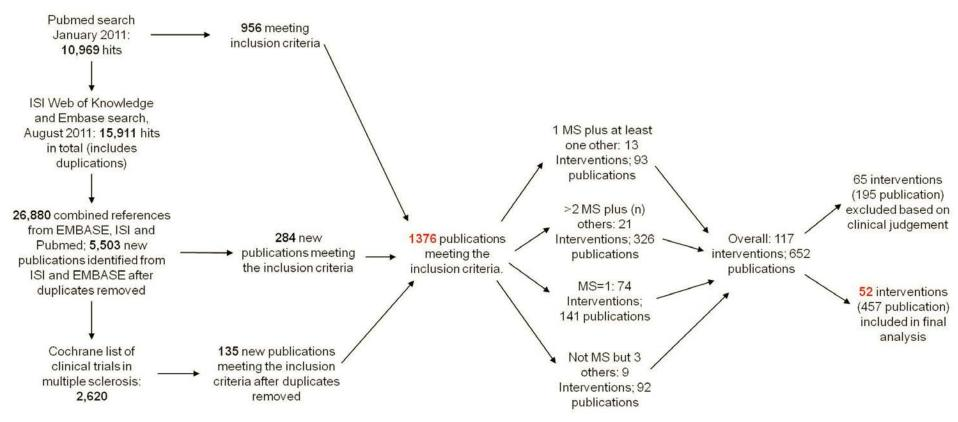


Figure 1. Quorum chart of the progression from the literature searches to the final number of relevant hits included in the systematic review.



#### **Dimensions of assessment**



- Safety
  - SUSARs
  - SAEs only
  - AEs only
  - No AEs seen

- Efficacy
  - Definitely worse
  - Neutral
  - Non significant improvement
  - Significant Improvement



#### **Dimensions of assessment**



- Quality
  - Three overlapping scales
    - CAMARADES basics
    - GRADE checklist
    - Atkins et al Delphi derived checklist
  - Score 0-21
  - Categorised by quartiles of quality to score 1-4
- Study size
  - logarithmic



#### **Heat Maps**



		Safety Score			
		1	2	3	4
Et	1			1	
ficacy	2		1		
SK	3		1		
Score	4				

		Quality Score				
		1	2	3	4	
Eff	1			1		
fficacy	2			1		
V Sc	3		1			
Score	4					

		Safety Score				
		1	2	3	4	
Quali	1					
ality	2		1			
Score	3		1	1		
re	4					

```
Safety Score

1 2 3 4

Efficacy 5 3 2

SSOR 4 3 2 14 1
```

```
    Quality Score

    1
    2
    3
    4

    Efficacy Score
    2
    1
    5
    4

    Score
    4
    2
    8
    9
    1
```

		Safety Score				
		1	2	3	4	
Qual	1	8	4	3		
ality	2	8	2	8	3	
Sca	3	2	1	13	2	
core	4		1	4	1	





Author and Year	Quality Score	Animal	Sex	Time of Admin	Neurobehavioural Score (SE)	Axon Loss (SE)	Demyelination (SE)	Inflammation (SE)
Jiao,Z. 2008	4							
		Rat	F	0	2.5 (0.6)			2.2 (0.6)
		Rat	F	10	4.8 (1)			2.8 (0.7)
Nashold,F. 2000	2							
		Mouse	В		2 (0.7)			1.7 (0.7)



### MS STOP consensus meeting



- Starting with a long list of 52 possible interventions, used the data presented to decide on shorter list of 7 (4 plus 3) attractive candidates for clinical trial
- Protocol currently in development